PIN1+

# **WAYØN**

WSRSIC016065NPF

₀ PIN2↔

PIN1+

#### SILICON CARBIDE SCHOTTKY DIODE

#### Features

- 16A Silicon Carbide Schottky Diode
- Excellent high temperature stability
- Low forward voltage
- High forward surge capability
- 175°C Operating Junction Temperature
- Reduced temperature dependence

#### Mechanical Data

Case: TO-220F-2L

#### Absolute Maximum Ratings (Tc=25°C Unless otherwise specified)

Parameter	Symbol	Value	Unit
Repetitive Peak Reverse Voltage	V <sub>RRM</sub>	650	V
Surge Peak Reverse Voltage	Vrsm	650	V
DC Blocking Voltage	V <sub>R</sub>	650	V
Maximum Average Forward Rectified Current at TC =116°C	lF	16	A
Surge(Non-Repetitive)Forward Current @ $T_p$ =10ms Half Sine Wave Tc=25°C	I <sub>FSM</sub>	98	A
Power Dissipation $T_{C}=25^{\circ}C$	P <sub>tot</sub>	74.6	W
Thermal Resistance(between Junction and Case)	R <sub>θ</sub> (J-C)	2.01 (Typ.)	°C/W
Junction and Storage Temperature	T <sub>J</sub> T <sub>STG</sub>	-55~ +175	°C

## Electronics Characteristics (Tc=25°C Unless otherwise specified)

Parameter	Symbol	Тур.	Max.	Unit
Maximum Instantaneous Forward Voltage @I <sub>F</sub> =16A TJ=25℃		1.38	1.75	
Maximum Instantaneous Forward Voltage $@I_F=16A T_J=175^{\circ}C$	VF	1.85	/	V

#### SILICON CARBIDE SCHOTTKY DIODE

## WSRSIC016065NPF

Total Capacitance @ f=1MHZ T <sub>J</sub> =25°C V <sub>R</sub> =0V Total Capacitance @ f=1MHZ T <sub>J</sub> =25°C V <sub>R</sub> =200V Total Capacitance @ f=1MHZ T <sub>J</sub> =25°C V <sub>R</sub> =400V	С	860 85 58	/	pF	
Total Capacitive Charge @ V <sub>R</sub> =400V	Qc	41	/	nC	
Reverse leakage current @V <sub>R</sub> =V <sub>RWM</sub> T <sub>J</sub> =25°C Reverse leakage current @V <sub>R</sub> =V <sub>RWM</sub> T <sub>J</sub> =175°C	I <sub>R</sub>	10 25	100 /	μA	

Note: The above typical parameters or typical characteristics are only indicative and do not make specific guarantees. If detailed values are required, additional communication and provision are required.

100

80

60

20

0

100

200

300

## **Typical Characteristics**

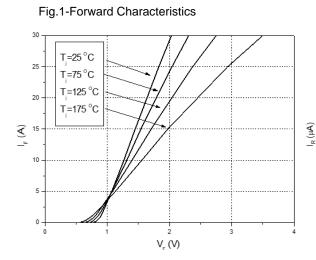


Fig.3-Total Capacitance Charge VS Reverse Voltage

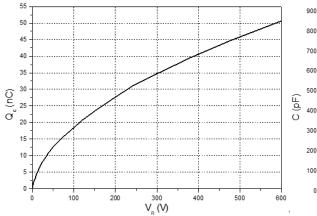


Fig.4-Capacitance VS Reverse Voltage

400

V<sub>R</sub> (V)

500

600

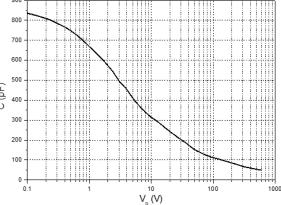
Fig.2-Reverse Characteristics

T,=25°C

T\_=75°C

T,=125°C

T,=175°C

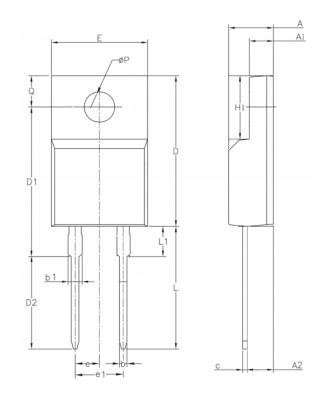


## SILICON CARBIDE SCHOTTKY DIODE

## WSRSIC016065NPF

# **Outline Drawing**

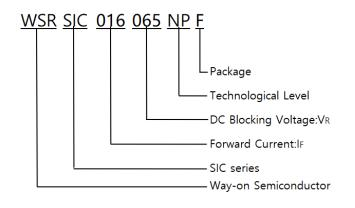
	MM	
SYMBOL	MIN	MAX
А	3.90	5.10
A1	2.10	3.56
A2	2.10	3.20
b	0.60	0.99
b1	1.20	1.60
С	0.40	0.80
D	14.40	16.30
D1	15.05	16.60
D2	9.10	10.50
E	8.70	10.70
е	2.54BSC	
e1	5.08BSC	
H1	6.48	6.90
L	12.60	14.20
L1	3.00	4.50
ΦΡ	2.60	3.80
Q	2.15	3.55



#### Marking Code

Part Number	WSRSIC016065NPF
Marking Code	W016065NPF

### Part Number System



## Package Information

Quantity per tube: 50pcs

## **Contact Information**

No.1001, Shiwan(7) Road, Pudong District, Shanghai, P.R.China.201207 Tel: 86-21-50310888 Fax: 86-21-50757680 Email: market@way-on.com WAYON website: http://www.way-on.com

For additional information, please contact your local Sales Representative.

**WAY 20 (B)** is registered trademarks of Wayon Corporation.

#### SILICON CARBIDE SCHOTTKY DIODE

#### Product Specification Statement

The product specification aims to provide users with a reference regarding various product parameters, performance, and usage. It presents certain aspects of the product's performance in graphical form and is intended solely for users to select product and make product comparisons, enabling users to better understand and evaluate the characteristics and advantages of the product. It does not constitute any commitment, warranty, or guarantee.

The product parameters described in the product specification are numerical values, characteristics, and functions obtained through actual testing or theoretical calculations of the product in an independent or ideal state. Due to the complexity of product applications and variations in test conditions and equipment, there may be slight fluctuations in parameter test values. WAYON shall not guarantee that the actual performance of the product when installed in the customer's system or equipment will be entirely consistent with the product specification, especially concerning dynamic parameters. It is recommended that users consult with professionals for product selection and system design. Users should also thoroughly validate and assess whether the actual parameters and performance when installed in their respective systems or equipment meet their requirements or expectations. Additionally, users should exercise caution in verifying product compatibility issues, and WAYON assumes no responsibility for the application of the product.

WAYON strives to provide accurate and up-to-date information to the best of our ability. However, due to technical, human, or other reasons, WAYON cannot guarantee that the information provided in the product specification is entirely accurate and error-free. WAYON shall not be held responsible for any losses or damages resulting from the use or reliance on any information in these product specifications. WAYON reserves the right to revise or update the product specification is considered an acceptance of these revisions and updates. Prior to purchasing and using the product, users should verify the above information with WAYON to ensure that the product specification is the most current, effective, and complete. If users are particularly concerned about product parameters, please consult WAYON in detail or request relevant product test reports. Any data not explicitly mentioned in the product specification shall be subject to separate agreement.

Users are advised to pay attention to the parameter limit values specified in the product specification and maintain a certain margin in design or application to ensure that the product does not exceed the parameter limit values defined in the product specification. This precaution should be taken to avoid exceeding one or more of the limit values, which may result in permanent irreversible damage to the product, ultimately affecting the quality and reliability of the system or equipment.

The design of the product is intended to meet civilian needs and is not guaranteed for use in harsh environments or precision equipment. It is not recommended for use in systems or equipment such as medical devices, aircraft, nuclear power, and similar systems, where failures in these systems or equipment could reasonably be expected to result in personal injury. WAYON shall assume no responsibility for any consequences resulting from such usage.

Users should also comply with relevant laws, regulations, policies, and standards when using the product specification. Users are responsible for the risks and liabilities arising from the use of the product specification and must ensure that it is not used for illegal purposes. Additionally, users should respect the intellectual property rights related to the product specification and refrain from infringing upon any third-party legal rights. WAYON shall assume no responsibility for any disputes or controversies arising from the above-mentioned issues in any form.